

Enabling the energy transition

Results update for the quarter ended 31 December 2023

Investment Manager Presentation Team

Highly experienced and multi-disciplinary team having worked together for over 6 years Experienced investment principals with an average of over 27 years energy experience completing over 94 energy deals across 33 jurisdictions

Established team track record across M&A and capital markets in the energy sector



Richard Lum Co-Chief Investment Officer

Skills and experience Richard heads up the firm's infrastructure investment activities. He chairs the firm's Investment Committee and represents the Company's interest on the Board of the portfolio companies. He has 29 years experience of financing and investing in energy infrastructure globally.



Eduardo Monteiro Co-Chief Investment Officer

Skills and experience Eduardo co-manages the firm's investment activities and is a voting member of the Investment Committee. He represents the Company's interest on the Board of the portfolio companies. Eduardo has 24 years experience of advising and investing in energy transactions globally.



Navin Chauhan Chief Commercial Officer

Skills and experience

Navin heads-up the sales activities and investor relations for the firm. He has over 17 years experience in the fund management industry working across both the buy and sell-side.



Michael Egan, CA, CFA Chief Financial Officer

Skills and experience Michael heads-up the finance and risk function of the firm. He is a voting member of the Investment Committee, Michael represents the Company's interest on the Board of the portfolio companies. He has 23 years experience in M&A, financing and risk functions.



VH Global Sustainable Energy Opportunities ("GSEO") - Overview

Strong revenue • Inflation-linked revenues, protecting real returns • >90% of revenues contracted under long-term PPAs with credit-worthy counterparties	e per share ember 2023
10%	
 Sector-leading target returns Target total NAV return of 10%*, net of costs and expenses Progressive annual dividend per share – covered by net income from deployed capital, paid quarterly Consistent annual dividend growth delivered since IPO 	total NAV nce IPO
 Minimal interest rate risk & no exposure to subsidies We don't look for subsidies to generate returns, but for the structural gaps that bring the differentiated returns 	86
 High impact portfolio SFDR Article 9 fund SDGs as the blueprint for driving GSEO's investment strategy 	ns avoided

116.46p



Net Asset Value per share ember 2023

Portfolio valuation as of 31 December 2023



Target dividend distribution for the year 2024



Total gearing as at 31 December 2023



159,948 MWh

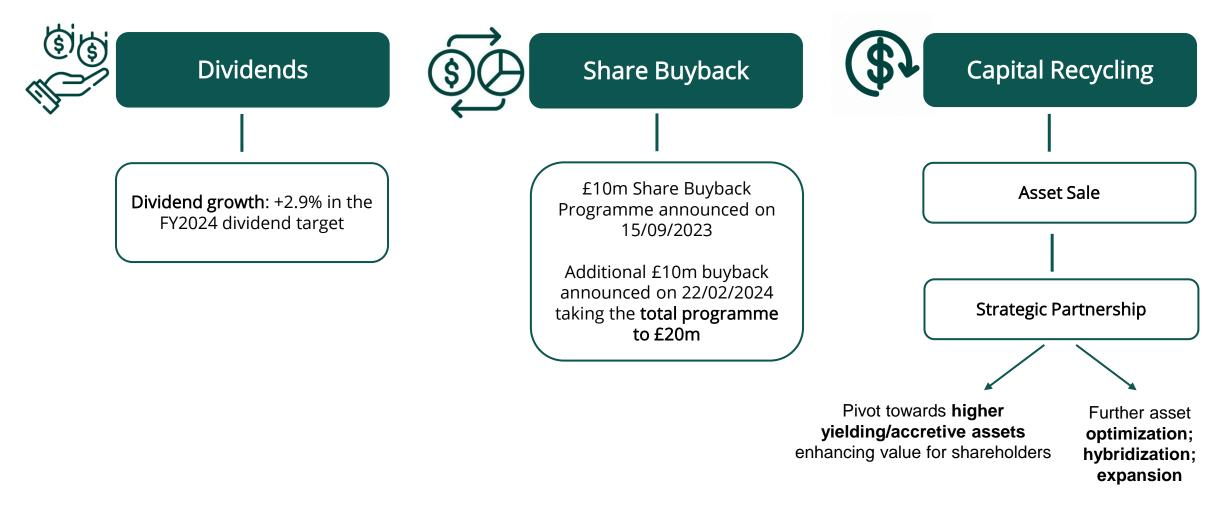
Renewable energy generated in Q4 2023, equivalent to over 59k average UK homes powered annually



*This is a target and is based on current market conditions as at the date of this presentation only and not a profit forecast. There can be no assurance that this target will be met or that VH Global Sustainable Energy Opportunities plc ("GSEO" or the "Fund") will make any distributions at all. This target return should not be taken as an indication of the Fund's expected or actual current or future return.

Capital Allocation

A disciplined approach to optimise and enhance shareholder returns





Unique and Global Operating Model

Joint-venture model which levers multiple local operating partners with unique insights in local energy markets





Active Asset Management

Case Study: US terminal storage assets



Value creation initiatives since acquisition in 2021:

- ✓ Renegotiated contracts with better terms
- Increased utilisation and ancillary services
- ✓ Asset expansion to complete the footprint

Achievements since acquisition:

- ✓ EBITDA uplift: \$6m >>> \$15m ⁽¹⁾
- ✓ EBITDA Margin: 49% >>> 57%



Section 1

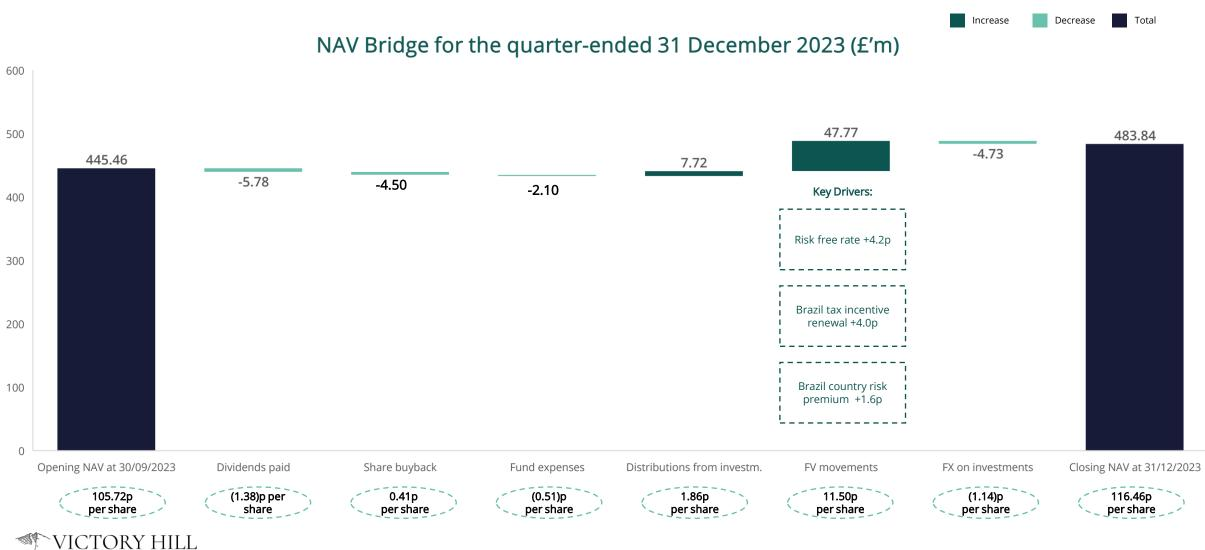
Financial Highlights



Financial Highlights

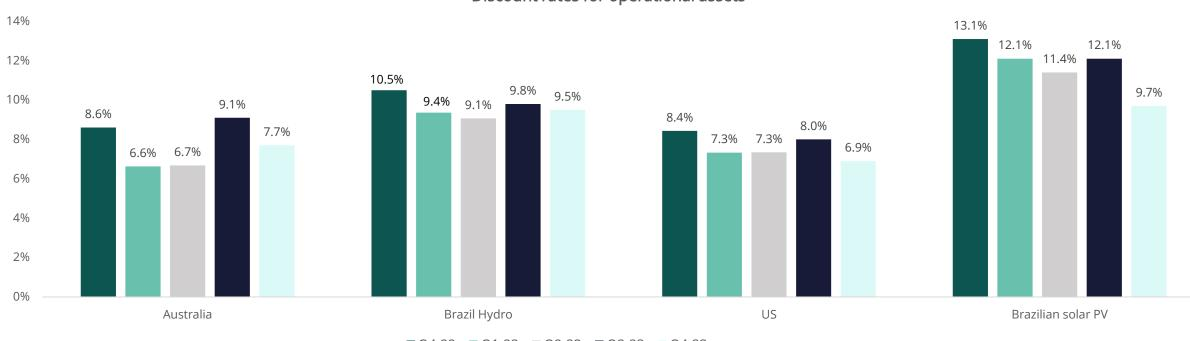
VH Global Sustainable Energy Opportunities plc

For the quarter ended 31 December 2023



Discount Rates

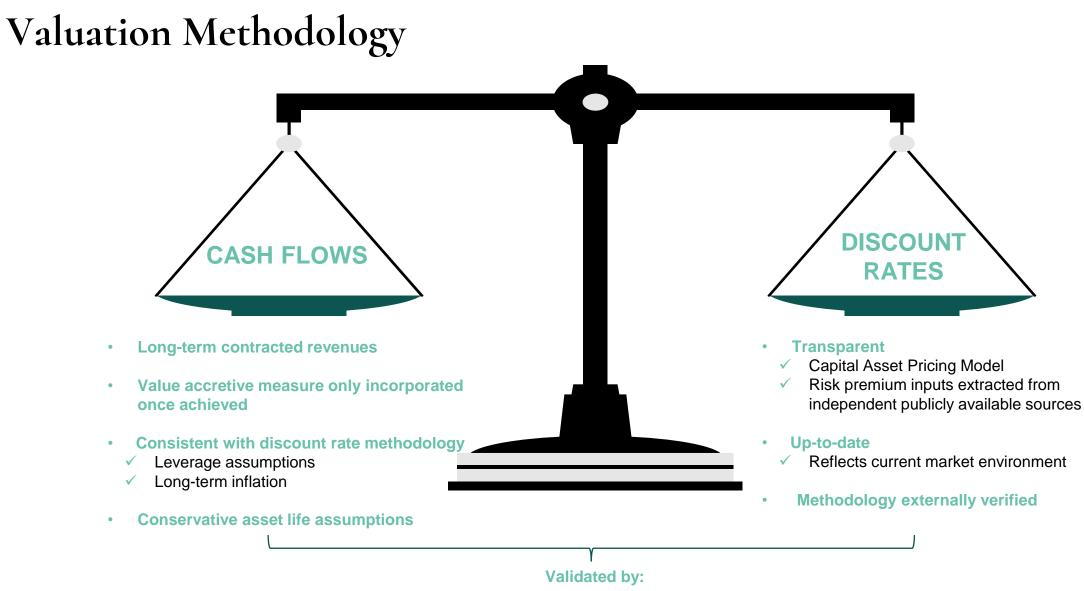
Discount rates had been compressing during Q1/Q2 2023 - driven by a reduction in industry betas, equity and country risk premia; countered by an increase in the risk free rate – then picked up briefly in Q3 2023 due to an increase in the risk free rate of 83bps, before reducing once again in Q4 2023 due to lower risk-free rates, and a drop in country risk premia



Discount rates for operational assets

■Q4-22 ■Q1-23 ■Q2-23 ■Q3-23 ■Q4-23





Market data points (precedent transactions / trading comparables)





Section 2 Portfolio Update

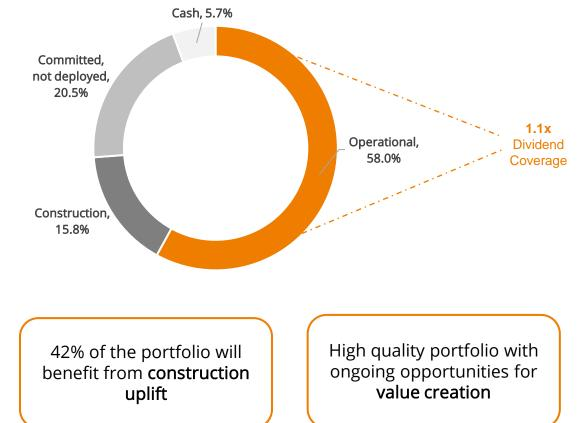
11

Fund Portfolio Composition (1/2)

Portfolio as at 31 December 2023 (by value)

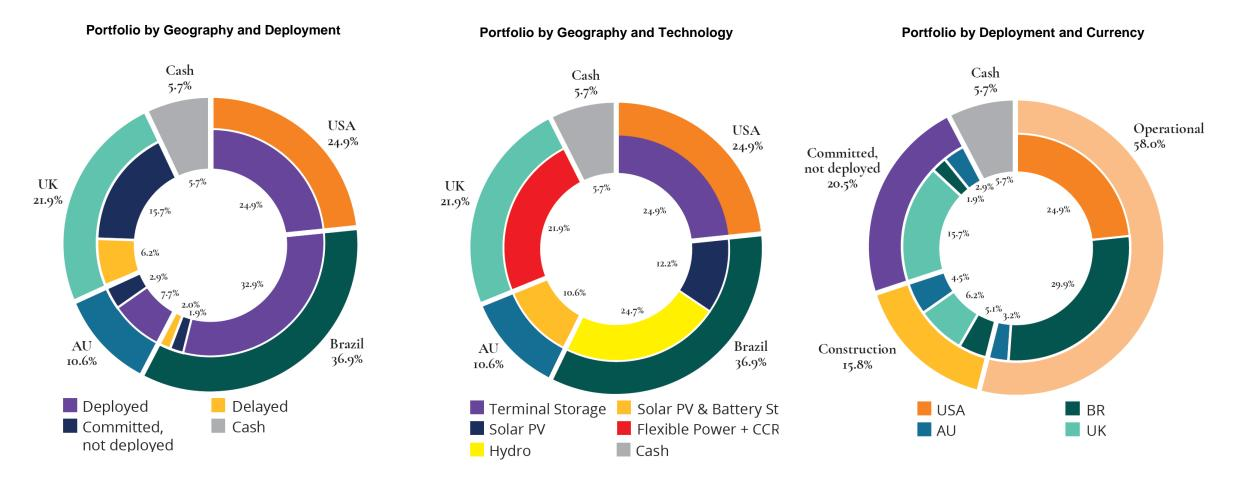


Portfolio Status by Deployment and Currency



Fund Portfolio Composition (2/2)

Portfolio as at 31 December 2023 (by value)





Portfolio composition as at end of December 2023 The UK asset is in construction and therefore currently held at cost

13

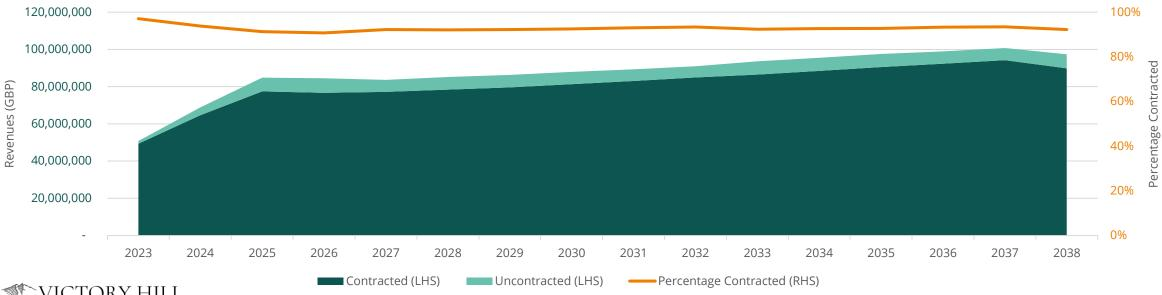
Cash Generation From Underlying Programmes

Stable, growing revenue streams

Operating & financial performance

As at 31 December 2023	US Terminal Storage Assets	Brazilian Solar PV Assets	Australian Solar PV with Battery Storage Assets	Brazilian Hydro Facility	UK Flexible Power with CCR Assets
Number of Operational Assets	2	10	2	1	0
Number of Assets under Construction	0	6	3	0	1
Production/Throughput	12,831,553 bbls	41,602 MWh	19,227 MWh	789,654 MWh	N/A
Revenues (GBP million)	18.6	2.1	1.5	28.6	N/A
Average Revenue per Production Unit	1.45	49.65	75.79	36.20	N/A

Forward looking revenue analysis





Highly Contracted Portfolio with Credit-Worthy Counterparties

Programme	Key Offtaker(s)	PPA Term	Asset Life
Brazilian solar PV assets	Telefónica roízen	20 years	25 years
Brazilian hydro facility	More than 30 PPAs with blue-chip utilities counterparties – e.g. EDP	up to 15 years	25 years
US terminal storage assets	PMI COMERCIO INTERNACIONAL	3 years rolling	30 years
UK flexible power with CCR assets		15 years	25 years
Australian solar PV with BESS assets	Local Australian utilities – e.g. Diamond Energy	Targeting contracted revenues of up to 50% - the remainder is intentionally left as merchant to capture the peak margin opportunity in Australia	25 years



Brazilian Solar PV Assets

16 distributed generation solar plants offering clean and affordable electricity



Asset overview

Asset description	
Country	Brazil
Technology	Solar PV
Capacity	50 Megawatts (MW)
Revenue type(s)	Fixed Price Corporate PPA
Revenue currency	BRL

Investment summary	
Invested to date	GBP 42mn
Leverage (D/E)	NIL
IRR ¹	10%

Project update

- Construction for three of the remaining six solar sites is progressing well, and commissioning is expected in H1 2024.
- Construction for the last three sites will commence upon completion of the three sites currently under construction.



Brazilian Hydro Facility

Sustaining renewable power generation in the Brazilian energy mix



Asset overview

Asset description	
Country	Brazil
Technology	Hydro power generation
Capacity	198 MW
Revenue type(s)	Fixed Price PPA / Merchant
Revenue currency	BRL

Investment summary	
Inested to date	BRL 708mn / GBP 115mn ¹
Leverage (D/E)	Nil
IRR ²	12%

Project update

- The hydro facility in Brazil continues to be a strong performer in the portfolio, with EBITDA 14% above budget in Q4.
- During the period, tax incentives were secured for a further 8 years.
- Revenues for this asset are secured under long-term PPAs with local utilities and linked to local inflation.



Data as of 31/12/2023 Note: 1. Using a FX rate GBP/BRL @ 6.1771 at 31/12/23.. Note 2: unlevered RR. There can be no assurance that this target will be met. This IRR should not be taken as an indication of GSEO's expected or actual current or future return.

US Terminal Storage Assets

Reducing the sulfur content of Mexico's fuel supply chain



Asset overview

Asset description	
Country	United States
Technology	Liquid fuel storage
Capacity	Acquisition: 525,000 Barrels (bbls); post Motus T2 Expansion: 865,000 bbls; post Motus T1 Expansion I : 895,000 bbls ¹
Revenue type(s)	Availability – based
Revenue currency	USD

Investment summary	
Invested amount to date	USD 104mn
Leverage (D/E)	7.5%
IRR ²	12%

Project update

• The US terminal assets continued their strong performance since acquisition in April 2021.



Data as of 31/12/2023. Note 1: Motus T2 Expansion Phase II under discussion with our operating partner. Note 2: unlevered IRR. There can be no assurance that this target will be met. This IRR should not be taken as an indication of GSEO's expected or actual current or future return

UK Flexible Power with CCR Assets

Sustainable solution for problems in intermittency and stabilisation of the grid



Asset overview

Asset description	
Country	United Kingdom
Technology	Flexible Power with carbon capture and reuse
Capacity	10MW (approved capacity)
Revenue type(s)	Long term PPA and fixed-price CPI-linked CO2 offtake agreement
Revenue currency	GBP
Investment summary	
Invested amount to date	GBP 36.6mn
Leverage (D/E)	Nil
IRR ¹	c.7%

Project update

• Construction of the 10MW site is well advanced, with the Rolls Royce reciprocating engines, Turboden High Temperature ORC Turbines, and ASCO CO2 capture and purification units on site.

• First power is expected in the next few weeks, and commissioning of the integrated plant with CCR is expected over the summer.

• Following the issues faced by the programme's incumbent EPC contractor in Q2 2023, the Company is in the final steps of hiring a new EPC contractor to complete construction. The replacement needed to complete the civil works at the project site resulted in a payment of additional premia and led to an overall increase in CAPEX of £16m for the project.

• Despite this increase, the Investment Manager anticipates the base case IRR to remain at c.7%.



Australian Solar PV with Battery Storage Assets

Enhancing Australia's grid system by addressing market shortfalls



Asset overview

Asset description	
Country	Australia
Technology	Solar PV & battery
Capacity	37 MW / 60 Megawatts hour (MWh)
Revenue type(s)	Targeting Fixed Price PPA (50%) + Merchant (50%)
Revenue currency	AUD

Investment summary	
Invested amount to date	GBP ¹ 38mn (Phases I + II + III)
Leverage (D/E)	Nil
IRR ¹	9%

Project update

- Following the completion of the construction of the co-located 2 hour 4.95MW battery energy storage system ("BESS") in South Australia, the solar and storage hybrid system captured attractive power prices in the intraday market.
 - ✓ In November 2023, the average captured price for BESS was over A\$200/MWh, which is 4 times higher than the average captured prices for solar during the same period.
- Post period, the solar farm component of the three New South Wales sites have completed commissioning and are operational. Installation works for the BESS have commenced and the sites are expected to be hybridized within the next 12 months.

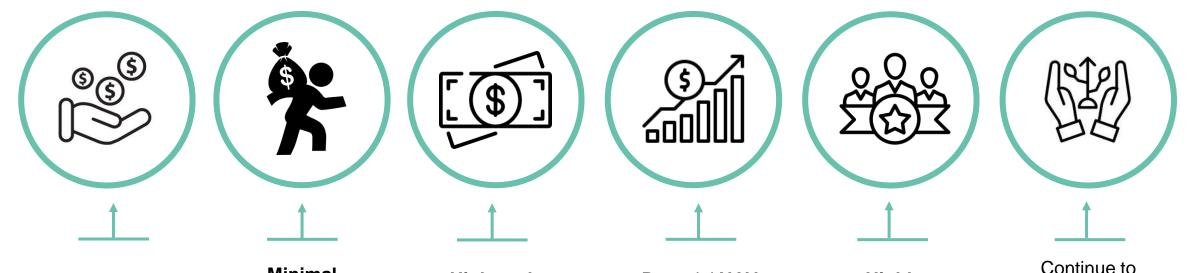


Section 3 GSEO Summary



21

Conclusion



Sector-leading target returns: 10% Target total NAV return, net of fees and <u>unlevered</u>, with 10% annualised NAV return achieved since IPO Minimal leverage maintained, implying limited impact of higher rates on GSEO returns

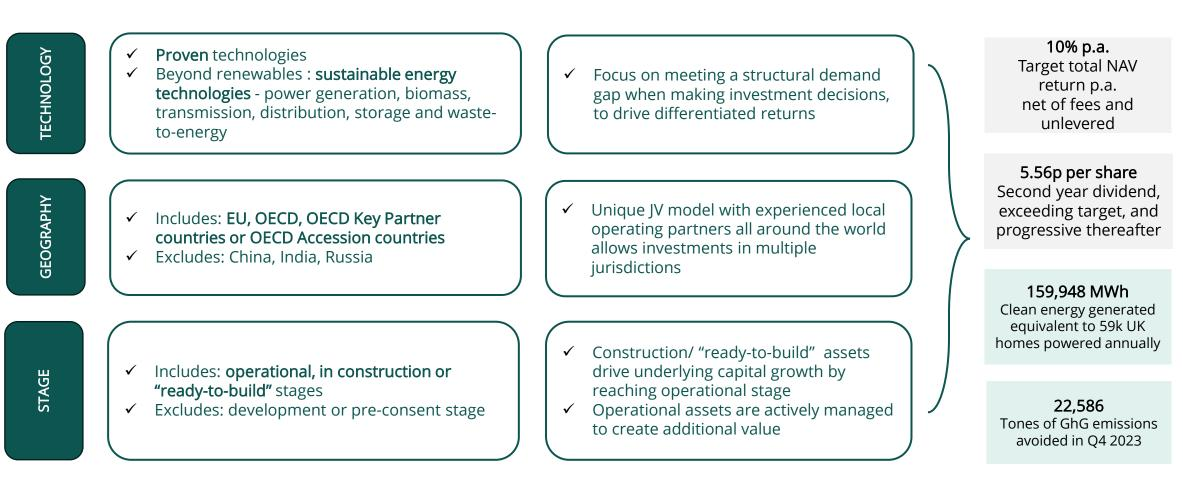
High cash generative nature of the portfolio: maintained >90% of revenues inflation linked and contracted^{(1),} leading to 1.1x dividend cover in 2023 Potential NAV uplift from: 1. Construction assets becoming operational 2. Active Management of the assets to create additional value Highly experienced management team with the right expertise & skillset to select higher returns opportunities Continue to demonstrate strong investment stewardship

Appendix, Disclaimers, & Risk Factors

23

GSEO Investment Approach

A unique investment approach that supports the energy transition from all angles, leading to differentiated returns



Investment Decision Process

We do not aim to tie investments to sustainability rather we start with sustainability and look for investments



GSEO – INVESTMENT PATHWAYS

Climate change

Energy access

Energy efficiency

Market liberalisation

INVESTMENT DECISION GATES

Gate 1

Assessment of opportunity and relevance to the Company's Investment Pathways

Gate 2

Assessment of whether there is any material breach of non-core UN SDGs

Gate 3

Assessment of the investment itself



Disclaimers

This presentation, its contents and any information provided or discussed in connection with it are strictly private and confidential and may not be reproduced, referenced, distributed, transmitted or otherwise communicated to others, directly or indirectly, in whole or in part, without the express consent of Victory Hill Capital Partners LLP or any of its affiliates ("Victory Hill"). This presentation does not constitute an offer or invitation or solicitation of any security, product or service, including shares in the Fund. Offers for shares in the Fund can be made only by the Fund's prospectus (the "Prospectus)"), which contains additional information about the Fund, and in compliance with applicable law. Prospective investors must read the applicable Prospectus and Key Information Document which contain additional information about an investment in the Fund. Distribution may be restricted in certain jurisdictions.

Unless otherwise noted, information included herein is presented as of the dates indicated and may differ from the terms and provisions respecting an investment in the Fund which are more fully set forth in the Prospectus and the applicable constituent governing documentation of the Fund. This presentation is not complete and is provided for information purposes only. The information contained herein may change at any time without notice. Victory Hill does not have any responsibility to update the presentation or warranty, expressed or implied, with respect to the accuracy, reasonableness, or completeness of any of the information contained herein, including, but not limited to, information obtained from third parties. Victory Hill assumes no liability or responsibility and owes no duty of care for any consequences of any person acting in reliance on the information contained in this presentation or to update this presentation or to correct any inaccuracies in it which may become apparent.

Victory Hill does not act for you and is not responsible for providing you with protections afforded its clients. The information contained herein is not intended to provide, and should not be relied upon for, accounting, legal or tax advice or investment recommendations. Investors should make an independent investigation of the investment described herein, including consulting their tax, legal, accounting or other advisors, about the matters discussed herein.

Information contained herein may include information respecting prior investment performance of one or more funds or investments including gross and/or net internal rates of return ("IRRs"). Information respecting prior performance, while a useful investments. The realization of such performance is dependent upon many factors, many of which are beyond the control of Victory Hill. Further, there can be no assurance that the indicated valuations for unrealized investments accurately reflect the amounts for which the subject investments could be sold. Unless otherwise noted, all IRR amounts described herein are calculated as of the dates indicated. "Gross IRR" of the Fund represents the cumulative investment-related cash flows for all of the investors in the Fund on the basis of the actual timing of investment inflows and outflows (for unrealized investment assuming disposition of the respective "as of" dates referenced) aggregated on a gross basis quarterly, and the return is annualized and compounded before management fees, carried interest and certain other fund expense (including interest incurred by the fund itself) and measures the Fund's investors. Investing in a Fund is speculative and involves a substantial degree of risk. Risks include, but are not limited to, the

fact that the Fund has or may have: a limited or no operating history; volatile performance; leverage use; limited liquidity; high fees and expenses; and a dependence on Victory Hill, which will manage the Fund's investments. Prospective investors should carefully consider all risks described in the applicable Prospectus in determining whether an investment in the Fund is suitable. There can be no assurance that the investment objectives described herein will be achieved. Nothing herein is intended to imply that the Fund's investment methodology may be considered "conservative", "safe", "risk free", or "risk averse". Economic, market and other conditions could also cause the Fund to alter its investment objectives, guidelines and restrictions. Investment losses may occur. "Case studies" have been provided for discussion purposes only and are no guarantee of future results or that such investment opportunities will become available to the Fund.

Past performance is not indicative nor a guarantee of future returns. The value on investments may fall as well as rise and investors may not get back the amount invested. Changes in rates of foreign exchange may cause the value of investments to go up or down. No representation is being made that any investment will or is likely to achieve profits or losses similar to those achieved in the past, or that significant losses will be avoided.

Certain information contained herein may be "forward-looking" in nature. Due to various risks and uncertainties, actual events or results or the actual performance of the Fund may differ materially from those reflected or contemplated in such forward-looking information. As such, undue reliance should not be placed on such information. Forward-looking statements may be identified by the use of terminology including, but not limited to, "may", "will", "should", "expect", "anticipate", "target", "project", "estimate", "intend", "continue" or "believe" or the negatives thereof or other variations thereon or comparable terminology. Yield data is shown for illustrative purposes only and has limitations when used for comparison or for other purposes due to, among other matters, volatility, credit or other factors (such as number and types of securities.

This presentation has not been submitted to or approved by the securities regulatory authority of any state of jurisdiction. This presentation is intended for distribution in the United Kingdom only to persons who: (i) have professional experience in matters relating to investments, (ii) are investment professionals, high net worth companies or high net worth unincorporated associations, or other investors).

Victory Hill Capital Partners LLP is authorised and regulated by the Financial Conduct Authority (FRN 961570). Victory Hill is the investment manager of the Fund.

This Presentation is only directed at "professional investors" and that retail investors may not rely on the information contained within.



Risk factors

An investment in the Fund entails substantial risks, including, but not limited to, those listed below. Prospective investors should carefully consider the following summary of risk factors and carefully read the Fund's Prospectus and Key Information Document for additional information and risk factors in determining whether an investment in the Fund is suitable:

Potential loss of investment – No guarantee or representation is made that the Fund's investment programme will be successful. An investment in the Fund is speculative and involves a high degree of risk. Investors must have the financial ability, sophistication/experience and willingness to bear the risks of an investment in the Fund. An investment in the Fund is not suitable for all investors. Investors could lose part or all of an investment and the Fund may incur losses in markets where major indices are rising and falling. Only qualified eligible investors may invest in the Fund. Results may be volatile. Accordingly, investors should understand that past performance is not indicative nor a guarantee of future results.

Use of leverage – The Fund may utilise leverage and may also invest in forward contracts, options, swaps and over-the-counter derivative instruments, among others. Like other leveraged investments, trading in these securities may result in losses in excess of the amount invested.

Valuations – The net asset value of the Fund may be determined by its manager, as applicable, based on information reported from underlying portfolio companies. Certain portfolio assets may be illiquid and without a readily ascertainable market value. Valuations of portfolio companies may be difficult to verify.

Fees and expenses – The Fund is subject to substantial charges for management and other fees regardless of whether the Fund has a positive return. Please refer to the Fund's Prospectus for a more complete description of risks and a comprehensive description of expenses to be charged to the Fund.

Lack of operating history – The Fund has little or no operating history.

Reliance on key persons – The Victory Hill Board and the Investment Manager have total trading authority over the Fund and may be subject to various conflicts of interest. The death, disability or departure of certain individuals affiliated with Victory Hill may have a material effect on the Fund.

Concentration – The Fund may hold only a limited number of investments, which could mean a lack of diversification and higher risk.

Counterparty and bankruptcy risk – Although Victory Hill will attempt to limit its transactions to counterparties which are established, well-capitalized and creditworthy, the Fund may be subject to the risk of the inability of counterparties to perform with respect to transactions, whether due to insolvency, bankruptcy or other causes, which could subject the Fund to substantial losses.

Limited liquidity – Investments in the Fund may be illiquid and it may be difficult for shareholders to realise their investment as there may not be a liquid market in the Fund's shares. Only variable levels of secondary market liquidity exist for the sale of the Funds' shares, nor is a more liquid market likely or expected to develop.

Volatile markets – Market prices are difficult to predict and are influenced by many factors, including: changes in interest rates, weather conditions, government intervention and changes in national and international political and economic events.

Potential IRR Information - Potential IRR information is hypothetical in nature and is shown for illustrative, informational purposes only. This material is not intended to forecast or predict future events, but rather to demonstrate Victory Hill's investment and decision-making process. It does not reflect the actual returns of any portfolio strategy or holding and does not guarantee future results. Unless otherwise indicated, the potential IRRs are the good faith views of Victory Hill as of the date indicated based on a number of assumptions/factors, including but not limited to, current monetary policy, inflation expectations and other fundamental and technical factors that determine interest rate levels in applicable markets and likelihood of default. Victory Hill makes no representation as to the reasonableness of the assumptions or that all assumptions have been stated or fully considered. Actual returns may vary significantly from those stated herein. Changes in the assumptions may have a material impact on the potential IRRs presented. All data is shown before fees, transaction costs and taxes. References herein to "target IRR" or comparable terminology are provided as indicators as to how Victory Hill intends to manage the strategy were it to be formed, and are not intended to be viewed as indicators of likely performance returns to investors. Target IRR and other similar information is based upon estimates and assumptions that a potential investment will yield a return equal to, or greater than, the target. There can be no assurance that target returns will be met or that Victory Hill will be successful in finding investment opportunities for the strategy that meet these anticipated return parameters. The estimate of potential return from a potential investment is not a guarantee as to the quality of the investment or a representation as to the adequacy of the methodology or assumptions used in estimating returns. The magnitude of market inefficiencies experienced over the course of the investment period of the strategy may partially dictate overall returns.

Unless otherwise indicated, target IRR is presented on a gross basis and does not reflect the effect of management fees, expenses or taxes that would be imposed, all of which would reduce returns.



VICTORY HILL VH Global Sustainable Energy Opportunities plc

Victory Hill Capital Partners LLP 4 Albemarle Street London W1S 4GA United Kingdom

 T: +44 (0)20 7129 1141

 E: info@victory-hill.com

 W: victory-hill.com